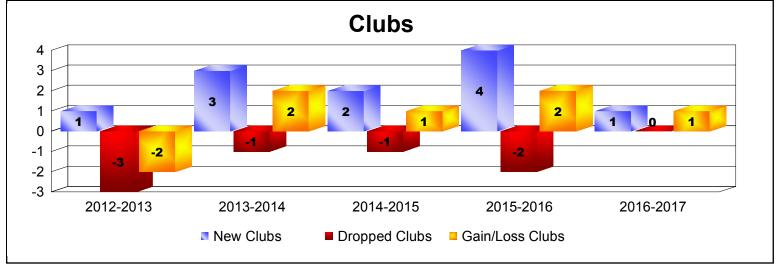
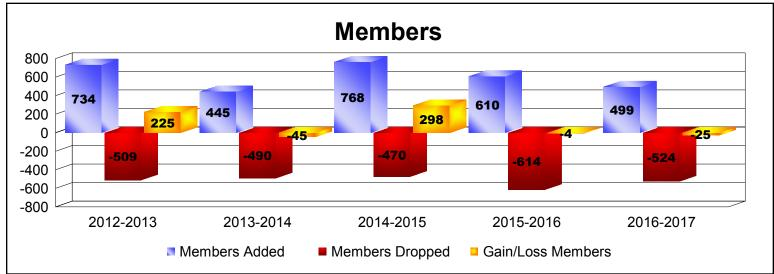
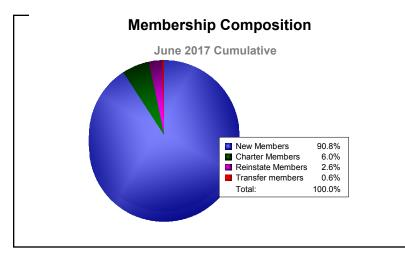
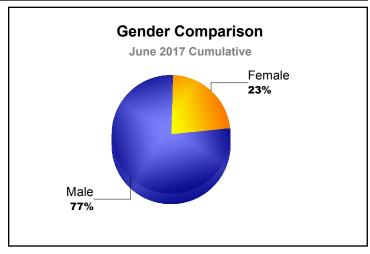
District 355 B1 As of June 2017 Cumulative

Year	New Clubs	Dropped Clubs	Gain/ Loss Clubs	New Members	Charter Members	Reinstate Members	Transfer Members	Total Member Added	Total Members Dropped	Gain/ Loss Members
2012-2013	1	-3	-2	671	40	22	1	734	-509	225
2013-2014	3	-1	2	351	80	14	0	445	-490	-45
2014-2015	2	-1	1	690	65	8	5	768	-470	298
2015-2016	4	-2	2	478	115	13	4	610	-614	-4
2016-2017	1	0	1	453	30	13	3	499	-524	-25
Average	2	-1	1	529	66	14	3	611	-521	90









MBR0065 Page 1 of 1 7/21/2017 12:50:43PM